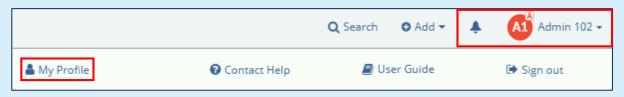




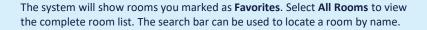
1.Login to Trial Interactive.

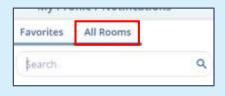
(Note: you do not have to enter a room in order to set **User Notifications**)

2. Click the Username Menu on the top right and open **My Profile.** 



- 3. On the left side of the screen, click the **Bell Icon** to open the notifications menu.
- 4. Select a room from the list to manage your subscriptions for that room.





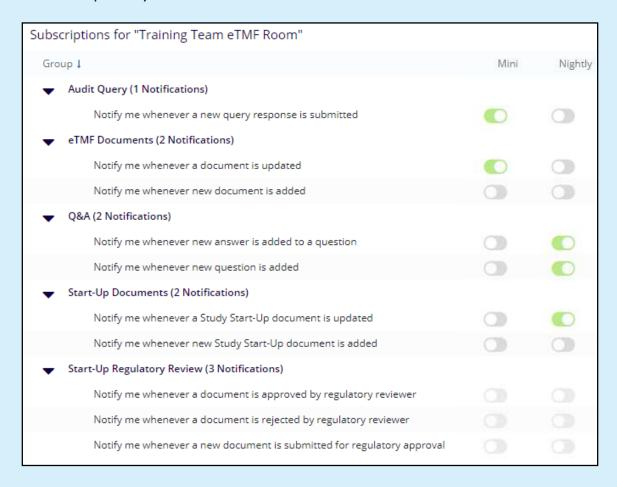






5. Turn notifications on or off with the switches on the right.

**Mini** notifications are issued at set intervals (e.g. every 8 hours). **Nightly** notifications are issued once per day.





Subscription choices differ between access roles, i.e. Reader, Editor, Manager and Admin.

Notifications are sent to users via email.

Some notifications may be set as mandatory or disabled by your room Admins.