

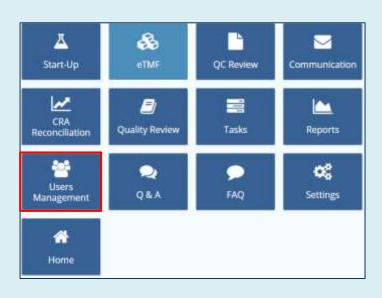
## How to Invite a Regulatory Agency Inspector User

TI v10.5

APPLICABLE TO:	Administrators	<ul><li>eTMF</li><li>Study Start-Up</li><li>myTI</li></ul>
	Room Managers	
	Editors	
	O Readers	

This job aid is designed to assist in inviting users who will have limited access to the eTMF (e.g. external auditors). These users will only be able to access the Audit module as a reviewer/auditor. The option to invite a user as a Regulatory Agency Inspector may need to be enabled by the Trial Interactive Service Desk if the option is not available in the relevant study room.

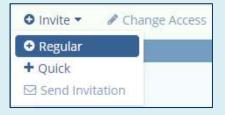




1. Enter the room and navigate to the **Users Management** menu within the Navigation Grid.

TI v10.5

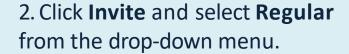


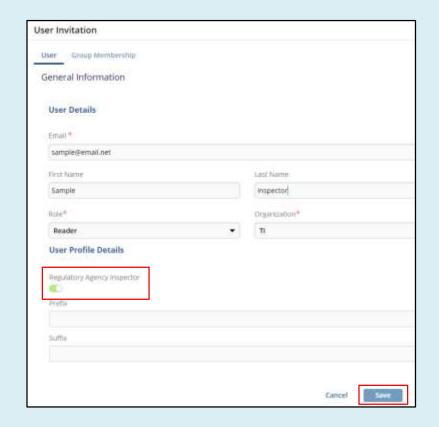


3. Complete the required fields.

Enable the **Regulatory Agency Inspector**option.

Click Save.







The Administrator will need to create an audit in the system and indicate that the Regulatory Agency Inspector will be performing the Auditor function. Otherwise, the user will see no documents for their review.