

APPLICABLE TO:

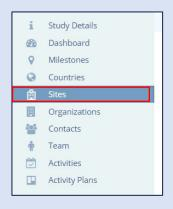
- Company Administrator
- Study Manager
- CRA
- 1. Log into the CTMS and click on **Studies** on the left.



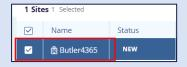
CTMS

2. Select and open a study by clicking the Study name.





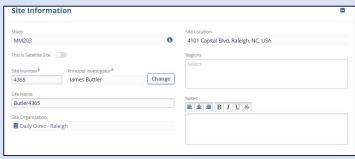
3. Click **Sites** from the menu on the left.



4. Select and open a Site record by clicking on the name of the Site.

5. Click **Site Details**, followed by the **Edit** option at the top.





6. Make any necessary edits, then click **Save** when finished.